



Vertical Discharge Remote Condenser For S-Series Ice Cube Machines

Model

_____ JC-0495

└ JC-0895 └ JC-1395



Standard Features

- Vertical discharge remote condenser is available for S-Series 500, 600, 850, 1000, 1400 and 1800 ice machines. Refer to ice machine specification sheet for equipment dimensions, production capacities, electrical requirements, and ice storage bin compatibility.
- Condenser operation range from -20°F (-29°C) to 120°F (49°C). Can be installed with up to 20" (50.8 cm) of bottom clearance.
- Remote system consists of a remote condenser and interconnecting refrigerant lines. All components are pre-charged with environmentally responsible refrigerant and have quick-connect fittings for convenient installation. Order ice cube machine, ice storage bin and line set separately.

Warranty

• 3-year parts and labor. See warranty statement for complete details.

Remote, air-cooled condenser system improves efficiency and ice production, conserving energy.

Manitowoc remote condenser systems effectively dissipate heat at a convenient location, indoors or outdoors, away from the ice machine. This maximizes ice-making capability and minimizes air conditioning loads by lowering the ambient air temperature at the ice machine.

Single S-Series Ice Machine	Remote Condenser
S-500	JC-0495
S-600, 850 or 1000	JC-0895
S-1400 or 1800	JC-1395

Installation Information and Dimensions

Maximum Location Distance—combined vertical and horizontal distances from ice machine to condenser must comply with guidelines.

Maximum Line Length: 100' (30 m)*

Maximum Vertical Rise: 35' (10.5 m) above ice machine.

Maximum Vertical Drop: 15' (4.5 m) below ice machine.

To calculate other acceptable horizontal and vertical combinations, refer to remote condenser installation instructions.

* Remote condenser has refrigerant charge for up to 50' (15 m) line length. Over 50' (15 m) requires additional refrigerant charge at time of installation.



QUALITY MANAGEMENT SYSTEM CERTIFIED BY DNV ISO 9001:2008

2110 South 26th Street PO Box 1720 Manitowoc, WI 54221-1720 USA Tel: 1.920.682.0161 Fax: 1.920.683.7589 www.manitowocice.com







Electric

For S-Series Ice Cube Machines

ertical

Discharge Remote Condenser

Electrical power to the remote condenser is intended to be supplied from the ice machine; however, if necessary, a separate electrical power source can be used.

Remote S-Series Ice Machine

S-Model	Electrical Service*	Minimum Circuit Ampacity		Maximum Fuse size	
500	115/60/1	20		25	
600	208-230/60/1	8.9		15	
850	208-230/60/1	11.9	9.2	20	15
1000	208-230/60/1	15.7	10.6	25	15
1400	208-230/60/1	17.9	12.8	30	20
1800	208-230/60/1	23.1	13.0	40	20

* 230/50/1 available. Shaded box indicates 3 phase. Consult factory. HACR circuit breakers can be used in place of fuses.

S-Series Remote Condenser

	Matching Ice Machine	Condenser			
		Electrical Service*	Amperage	Weight	
				lbs.	kgs.
JC-0495	500	115/60/1	2.3	76	34
JC-0895	600, 850, 1000	208-230/60/1	1.3	76	34
JC-1395	1400, 1800	208-230/60/1	1.3	96	44

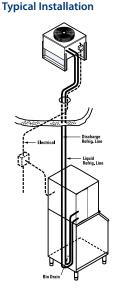
* 230/50/1 available. Consult factory. HACR circuit breakers can be used in place of fuses.

Standard Interconnecting Refrigerant Lines

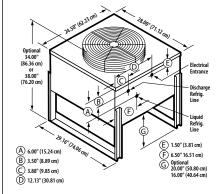
		Line Length		Weight	
Model		ft.	cm.	lbs.	kgs.
R(*)-20-R-404A	20	600	11	5	15
R(*)-35-R-404A	35	1,050	17	8	20
R(*)-50-R-404A	50	1,500	24	11	20

* RT prefix for Series 500, 600, 850, and 1000.

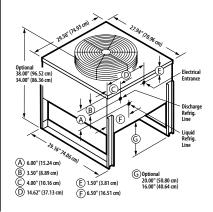
RL prefix for Series 1400 and 1800. Order separately.



JC-0495, JC-0895, Remote Condenser



JC-1395 Remote Condenser



2110 South 26th Street PO Box 1720 Manitowoc, WI 54221-1720 USA Tel: 1.920.682.0161 Fax: 1.920.683.7589 www.manitowocice.com





3219D