



RF-0244 / RF-0266 Flake Ice Machines

Model

L__ RF-0244A

RF-0266A



Model RF-0244A Flake Ice Machine



Model RF-0266A Flake Ice Machine

Standard Features

- Up to 181 lbs. (82 kgs) daily flake ice production.
- Up to 60 lbs. (27 kgs) ice storage capacity.
- Perfect for food and beverage presentation, preservation and hand scooping into drinks.
- · High load capacity bearings for enhanced reliability.
- · Heavy duty stainless steel cabinet resists corrosion.
- Easy access door, slides up & out of the way.



Standard Equipment

RF-0244A / RF-0266A

Ice Scoop, 6" Bin Legs, Alternate Low Profile Legs Standard Legs Adjustable from 4-1/2" to 6" Low Profile Non-Adjustable 1/4"

Ice Machine Electric

*115/60/1. (230/50/1 also available.) 115/60/1 ice machines are factory pre-wired with a 6' (180 cm) power cord and NEMA 5-15P plug configuration.

*230/50/1 ice machines are factory pre-wired with a 6' (180 cm) power cord with either: no plug or prewired with Schuko or Blade "G Type" Plugs.

Total ampacity:

Air-cooled: 7.5 amps.

Maximum fuse size:

Air-cooled: 15 amps.

HACR-type circuit breakers can be used in place of fuses

Specifications

Condenser Heat of Rejection (BTU per hour): 2,400 (average)

Compressor:

Nominal rating: 1/4 HP

Refrigerant:


R-404A

Operating Limits:

- Ambient Temperature Range: 50°-110°F (10°-43°C)
- · Water Temperature Range: 37°-90°F (3°-32°C)
- Water Pressure Ice Maker Water In: Min. 14 psi (96.5 kPA) Max. 80 psi (551.6 kPA)

Ice Shape

Flake ice is small hard bits of ice ideally suited for presentation applications.









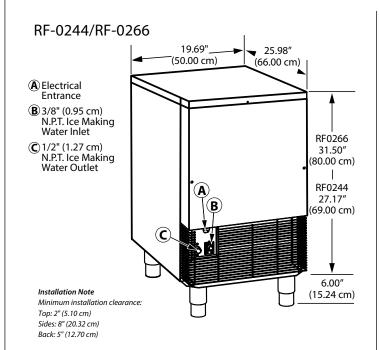


2110 South 26th Street PO Box 1720 Manitowoc, WI 54221-1720 USA Tel: 1.920.682.0161 Fax: 1.920.683.7589 www.manitowocice.com









Space-Saving Designs

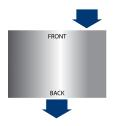




RF-0244A	RF-0266A
33.17" 34.24 cm	37.50" 95.24 cm
 19.69" 50.00 cm	19.69" 50.00 cm
25.98" 66.00 cm	25.98" 66.00 cm
 10 lbs. 18 kgs	60 lbs. 27 kgs

Height includes adjustable bin legs 4.50" to 6.00" (11.43 cm to 15.24 cm) set at 6.00" (15.24 cm).

Air Flow Overhead View



Air-coolec RE-0244A E			Ice Production 24 Hours		D 1141 (200 H	Potable Water		
	Model	Ice Shape	70°Air/50°F Water 21°Air/10°C Water	90°Air/70°F Water 32°Air/21°C Water	Power kWh/100 lbs @ 90°Air/70°F 32°Air/21°C	Usage (100 lbs./ 45.4 kgs of Ice)	Bin Storage Capacity	ENERGY STAR®
	DE 0244A	RF-0244A Flake	181 lbs.	151 lbs.	7.75	12 gal.	40 lbs.	_
	82 kgs	68 kgs	7.75	45.4 L	18 kgs	*		
	DE 0266A	RF-0266A Flake 181 lbs.	181 lbs.	151 lbs.	7.75	12 gal.	60 lbs.	*
	KF-0200A	riake	82 kgs	68 kgs		45.4 L	27 kgs	

"A" following model number indicates "Air" condensing unit.

2110 South 26th Street
PO Box 1720
Manitowoc, WI 54221-1720 USA

Tel: 1.920.682.0161 Fax: 1.920.683.7589 www.manitowocice.com



4539D ©2015 Manitowoc 2/15 Continuing product improvement may necessitate change of specifications without notice