



QuietQube® RFS-1278C Remote Flake Ice Machine

Models

RFS-1278C



RFS-1278C Remote Flake Ice Machine - 208-230V



RCU -1075 Condensing Unit - 208-230V



RFS-1278C Remote Flake Ice Machine on B-570 Bin

Standard Features

QuietQube® Series Remote System consists of a remote condensing unit, interconnecting refrigerant lines, ice machine head section, and ice storage unit–All ordered separately. QuietQube ice machine with RCU condensing unit is designed as a Manitowoc system and not for use with any other ice machine or remote condenser brand.

- Up to 1092 lbs (495 kg) daily ice production.
- Only 22" (55.88 cm) wide.
- Evaporator is designed for maximum quality and operating life.
- Remote, air-cooled condenser system improves efficiency and ice production, conserving energy. Manitowoc remote condenser systems effectively dissipate heat at a convenient location, indoors or outdoors, away from the ice machine.
 This maximizes ice-making capability and minimizes air conditioning loads by lowering the ambient air temperature at the ice machine.
- Quiet operation eliminates most noise from the refrigeration system. Promotes a relaxing atmosphere.
- Ice machine is lighter in weight to simplify installation.
- Stainless steel exterior has a clean and modern look to enhance the display in any self-serve environment.

Warranty

- · 3-year Parts.
- 2-year Labor.
- Compressor parts for 5 years and labor for 2 years.

Ice Shape

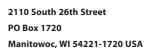
Flake ice is small hard bits of ice ideally suited for presentation applications.











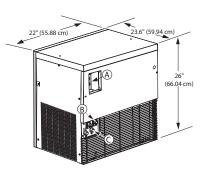
Tel: 1.920.682.0161 Fax: 1.920.683.7589 www.manitowocice.com







RFS-1278C Ice Machine



Shipping Weight: 186 lbs / 84.5 kg

Ice Machine Electric

208-230/60/1, 50 Hz version also available.

Minimum circuit ampacity: 1.4

Max. fuse size: 15 amps

The ice machine and condensing unit are powered independently of each other. HACR-type circuit breakers can be used in place of fuses.

Specifications

Refrigerant: R404A

Operating Limits:

• Ambient Temperature Range: 50°-110°F (10°-43°C)

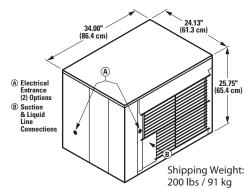
(A) Electrical Entrance (2) Options (B) 3/8" F.P.T. Ice Making Water Inlet (C) 1/2" M.P.T. Ice Making Water Drain

- Water Temperature Range: 37°-90°F (3°-32°C)
- Water Pressure Ice Maker Water In:
 Min. 14 psi (96.5 kPA)
 Max. 80 psi (551.1 kPA)

Bin	Adapter	
B-570	K-00404*	
B-970	K-00405	
F-700	K-302500	
F-1300	K-482500	
F-1325	K-602500	
FC-1350	K-612500	

^{*} K-00404 included standard with purchase of RF-1278C flake ice machine

RCU-1075 Condensing Unit



Condensing Unit Electric

208-230/60/1 standard. 208-230/60/3 also available. **Note:** QuietQube ice machine is wired independent of condensing unit.

 Min. circuit ampacity:
 15 1ph
 15 3ph

 Max. fuse size:
 15 1ph
 15 3ph

BTU Per Hour: 7,680 (average)
Compressor: Nominal rating: 1-1/2 HP

Operating Limits:

Ambient Temperature Range:

-20° to 120°F (-29° to 49°C)

Installation Information and Dimensions:

Maximum Line Length—

100' (30.5 m)*

Maximum Vertical Rise*—

35' (10.7 m) above ice machine.

Maximum Vertical Drop—

15' (4.5 m) below ice machine.

*A rise over 20' (6 m) requires S-Trap Kit K-00172 - ordered separately



Remote Air-cooled Ice Machine

		Ice Production 24 Hours			
Model	Ice Shape	70°Air/ 50°F Water 21°Air/ 10°C Water	90°Air/ 70°F Water 32°Air/ 21°C Water	Power Usage kWh/100 lbs.@ 90°Air/70°F 32°Air/21°C Water	Potable Water Usage/ 100 lbs. 45.4 kgs of Ice
RFS-1278C F	Flake 1092 lbs 495 kg	1092 lbs	958 lbs.	3.98	12 Gal.
		495 kg	435 kg		45 L

Order ice storage bin separately. Will not accept AuCS accessory.

Standard Interconnecting Tubing

	Line L	ength	Weight		
Model	ft	m	lbs	kg	
RC-21	20	6	12	5	
RC-31	30	9	20	9	
RC-51	50	15	28	13	

2110 South 26th Street
PO Box 1720
Manitowoc, WI 54221-1720 USA

Tel: 1.920.682.0161 Fax: 1.920.683.7589 www.manitowocice.com





4720A ©2013 Manitowoc 1/13 Continuing product improvement may necessitate change of specificati